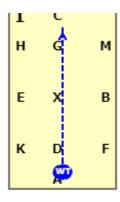
RED ROSETTES ONLINE DRESSAGE



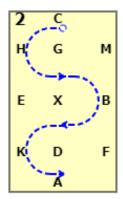
NOVICE TEST 2

[20x40, viewed from A end]

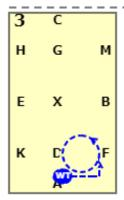
page 1 of 2



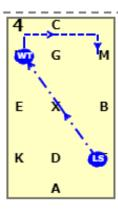
AC: A enter at working trot and proceed down the centre line with out halting.



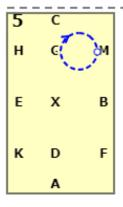
CA: C turn left and proceed on to a serpentine, 3 loops, finishing at A



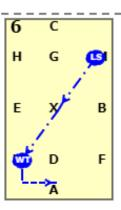
AF: Working trot F: Circle left 10 metres



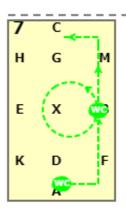
FXH: Show some medium strides HCM: Working trot



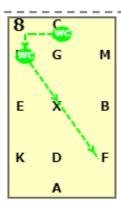
M: Circle right 10 metres



MXK: Show some medium strides KA: Working trot



A: Transition to working canter B: Circle left 15 metres BMC: Working canter




CH: Working canter HXF: Change the rein in working canter

RED ROSETTES ONLINE DRESSAGE

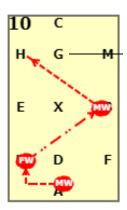
RED ROSETTES ONLINE DRESSAGE

NOVICE TEST 2

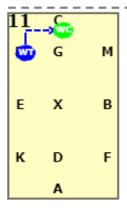




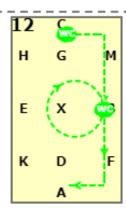
F: Transition to working trot A: Medium walk



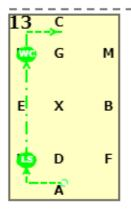
AK: Medium walk KB: Free walk on a long rein BH: Medium walk to H H: / X2 Coefficient



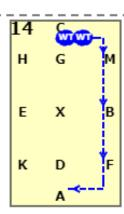
HC: Transition to working trot at HC: Transition to working Canter at C



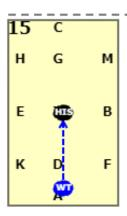
CB: Working canter B: Circle right 15 metres BFA: Working canter



KH: Show some medium strides HC: Working canter



C: Transition to working trot CMBFA: Working trot



AX: A down the centre line. X: Halt immobility salute